UCLA

Other Recent Work

Title

Bias in the Workplace: Consistent Evidence of Sexual Orientation and Gender Identity Discrimination

Permalink

https://escholarship.org/uc/item/5h3731xr

Authors

Badgett, M.V. Lee Lau, Holning Sears, Brad et al.

Publication Date

2007-06-01

Bias in the Workplace: Consistent Evidence of Sexual Orientation and Gender Identity Discrimination

June 2007



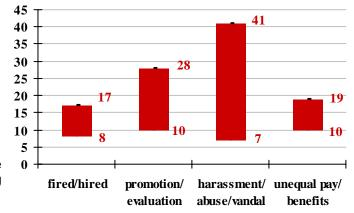
M.V. Lee Badgett Holning Lau Brad Sears Deborah Ho Over the last ten years, many researchers have conducted studies to find out whether lesbian, gay, bisexual, and transgender ("LGBT") people face sexual orientation discrimination in the workplace. These studies include surveys of LGBT individuals' workplace experiences, wage comparisons between LGB and heterosexual persons, analyses of discrimination complaints filed with administrative agencies, and testing studies and controlled experiments. This report summarizes findings from these studies.

When surveyed, 16% to 68% of LGBT people report experiencing employment discrimination.

Studies conducted from the mid-1980s to mid-1990s revealed that 16% to 68% of LGB respondents reported experiencing employment discrimination at some point in their lives. Since the mid-1990s, an additional fifteen

studies found that 15% to 43% of LGB respondents experienced discrimination in the workplace.

When asked more specific questions about the type of discrimination experienced, LGB respondents reported the following experiences that were related to their sexual orientation: 8%-17% were fired or denied employment, 10%-28% were denied a promotion or given negative performance evaluations, 7%-41% were verbally/physically abused or had their workplace vandalized, and 10%-19% reported receiving unequal pay or benefits.



Fifteen to 57% of transgender people also report experiencing employment discrimination.

When transgender individuals were surveyed separately, they reported similar or higher levels of employment discrimination. In six studies conducted between 1996 and 2006, 20% to 57% of transgender respondents reported having experienced employment discrimination at some point in their life. More specifically, 13%-56% were fired, 13%-47% were denied employment, 22%-31% were harassed, and 19% were denied a promotion based on their gender identity.

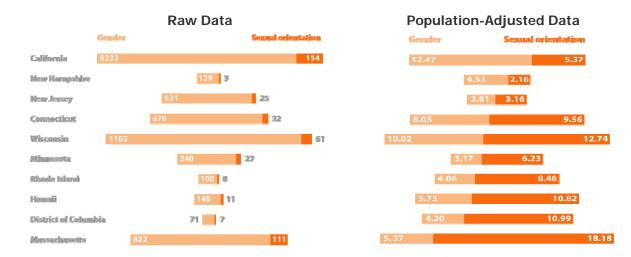
When surveyed, many heterosexual co-workers report witnessing sexual orientation discrimination in the workplace.

A small number of researchers have also asked heterosexuals whether they have witnessed discrimination against their LGB peers. These studies revealed that 12% to 30% of respondents in certain occupations, such as the legal profession, have witnessed antigay discrimination in employment.

In states that currently prohibit sexual orientation discrimination, LGB people file complaints of employment discrimination at similar rates to women and racial minorities.

Individual complaints of discrimination filed with government agencies provide another measure of perceived discrimination. The General Accounting Office (or "GAO", now known as the Government Accountability Office) collected the number of complaints filed in states that outlaw sexual orientation discrimination and found that 1% of all discrimination complaints related to sexual orientation. However, comparisons of data from ten states show that the rate of sexual orientation discrimination complaints per GLB person is 3 per 10,000, which is roughly equivalent to gender-based discrimination complaints.

Gender v. Sexual Orientation



Gay men earn 10% to 32% less than similarly qualified heterosexual men.

A wage or income gap between LGB people and heterosexual people with the same job and personal characteristics provides another indicator of sexual orientation discrimination. A growing number of studies using data from the National Health and Social Life Survey ("NHSLS"), the General Social Survey ("GSS"), the United States Census, and the National Health and Nutrition Examination Survey ("NHANES III") show that gay men earn 10% to 32% less than otherwise similar heterosexual men. The findings for lesbians, however, are less clear. In some studies they earn more than heterosexual women but less than heterosexual or gay men.

Transgender people report high rates of unemployment and very low earnings.

While no detailed wage and income analyses of the transgender population have been conducted to date, convenience samples of the transgender population find that 6%-60% of respondents report being unemployed, and 22-64% of the employed population earns less than \$25,000 per year.

Controlled experiments reveal sexual orientation discrimination in workplace settings.

In controlled experiments, researchers manufacture scenarios that allow comparisons of the treatment of LGB people with treatment of heterosexuals. Seven out of eight studies using controlled experiments related to employment and public accommodation find evidence of sexual orientation discrimination.

Despite the variations in methodology, context, and time period in the studies reviewed in this report, our review of the evidence demonstrates one disturbing and consistent pattern: sexual orientation-based and gender identity discrimination is a common occurrence in many workplaces across the country.

Table of Contents

Self-Reported Experiences of Sexual Orientation and Gender Identity Employment	
Discrimination	2
Surveys Measuring Sexual Orientation Discrimination	2
Literature Reviews	2
National Random Samples	
Other National Samples	3
Recent Convenience Samples of Specific Geographic Areas	3
Surveys of Heterosexual Co-Workers	
Methods and Limitations of Surveys of LGB People	
Surveys Measuring Discrimination on the Basis of Gender Identity or Transgender	
Status	
Convenience Samples	7
Methodology and Limitations of Surveys of Transgender People	
Glossary of Terms	
Administrative Complaints Filed About Discrimination	11
Wage Evidence of Sexual Orientation Discrimination	
Background on Data and Methodology	12
Patterns in the Findings	
Measuring the Effects of Antidiscrimination Laws: A Wage-Based Approach	
Wages of Transgender People	
Controlled Experiments	
Background on Data and Methodology	
Studies of Employment	
Studies of Public Accommodations	19
Issues Related to Interpretation of Results	20
Conclusions	21
References	22
Acknowledgements	27
About the Authors	
About the Institute	27

Bias in the Workplace: Consistent Evidence of Sexual Orientation and Gender Identity Discrimination

Over the last ten years, academic researchers in economics, sociology, psychology, and other social sciences have conducted research to find out whether lesbian, gay, bisexual, and transgender ("LGBT") people face employment discrimination. Government and community organizations have also conducted such research. With increasing frequency, policymakers at the federal, state, and local level are considering the rates of employment discrimination as they consider laws that would ban employment discrimination based on sexual orientation and gender identity. In this report we summarize the findings of research about employment discrimination against LGBT people from four different kinds of studies.

Surveys of LGBT people's experiences with workplace discrimination

These studies routinely show that considerable numbers of LGBT people believe they have been discriminated against in the workplace. These studies also show that heterosexuals perceive discrimination against their LGB peers. Because these studies tend to focus on particular occupations, population groups, or geographic areas, the rates of perceived discrimination vary considerably across their findings.

Analyses of employment discrimination complaints filed with government agencies

Thus far, there has been one published study on the number of sexual orientation discrimination complaints filed with government agencies. Although the raw number of complaints is small, the rate of complaints per 10,000 LGB people is comparable to the rate of sex discrimination complaints per 10,000 women.

Analyses of wage differentials between LGBT and heterosexual persons

Employment discrimination often translates into lower earnings. Wage analyses consistently show that gay men earn 10% to 32% less than heterosexual men. The findings on lesbians' earnings are less consistent. While less data is available about the incomes of transgender people in comparison with non-transgender people, a number of surveys have found high unemployment rates and low income levels for transgender people.

Controlled experiments

A new and expanding line of research involves experiments that control conditions to test whether LGB people experience differences in treatment when compared with identical heterosexual people. These studies find that LGB and heterosexual persons are subject to disparate treatment.

The remainder of this report describes the studies' methods and findings. The methodologies used and contexts studied vary considerably and limit our ability to generalize findings to all locations, occupations, or economic contexts. Also, the limitations of the methods mean that we cannot say how likely a LGBT person would be to experience employment discrimination. Despite these caveats, the review does demonstrate a consistent pattern: there is ample evidence that sexual orientation and gender identity discrimination against LGBT people occurs in many workplaces across the country.

Self-Reported Experiences of Sexual Orientation and Gender Identity Employment Discrimination

Surveys Measuring Sexual Orientation Discrimination

One way that researchers have assessed discrimination is by asking LGB people directly whether they believe they have experienced discrimination. These studies routinely show that many LGB individuals believe that they have experienced employment discrimination. Tables 1 and 2 present details of the studies.

Literature Reviews

Five academic reviews of such studies that were published between 1992 and 1999 found substantial evidence of discrimination. These reviews, examining over 35 studies, found that 16% to 68% of LGB respondents reported experiencing discrimination in the workplace (see Table 1). Since these literature reviews were published, an additional fifteen surveys have been conducted that report similar findings.

Table 1: Literature reviews examining studies published between 1992 and 1999

Study	Year(s) Data Collected	Population	Method	% Reporting Discrimination Ever (unless otherwise noted)	Specific Types of Discrimination Experienced
Badgett <i>et al.</i> (1992)	1992	Review of 1 national survey and 20 city and state surveys of LGB people (n of 21 surveys = 11,984)	Literature Review	16-44%	8-19% fired 5-24% denied employment 5-33% denied a promotion 3-14% bad job rating or evaluation
Badgett (1997)	1997	Review of 3 city surveys and 6 surveys of various professional groups of LGB people (n of 9 surveys = 8,221)	Literature Review	27-68%	
Croteau (1996)	1996	Review of 9 published studies on work experiences of LGB people, with 3 studies reporting experiences of discrimination (n of 3 surveys = 626)	Literature Review	25-66%	
Durkin (1998)	1998	Review of 11 studies of sexual orientation bias in the legal profession, 2 reporting experiences of discrimination (n of 2 surveys = 293)	Literature Review	23-40%	
Fox, Sarah D. (1999)	1999	Review of 2 studies on sexual orientation employment discrimination (n of 2 surveys = 378)	Literature Review	41-58%	

National Random Samples

Three recent surveys are based on national probability samples (or "random" samples) of lesbian, gay, and bisexual people.

- In 2000, the Henry J. Kaiser Family Foundation (2001) surveyed a random sample of 405 LGB people in 15 large metropolitan areas and found that 18% of the respondents reported experiencing discrimination when applying for a job or keeping a job.
- Another study analyzed data from the 1995
 National Survey of Midlife Development, a
 nationally representative sample of adults
 aged 25 to 74 years old, and revealed that
 LGB respondents reported the following

Fifteen recent studies found that 15% to 43% of LGB respondents experienced workplace discrimination. types "discrimination": 8% reported being fired, 13% being denied employment, 11% being denied a promotion (Vickie Mays and Susan Cochran 2001). While the survey did not ask LGB

respondents whether each type of employment discrimination was related to their sexual orientation, 43% of LGB respondents said that some discrimination they experienced was due to their sexual orientation (Mays and Cochran 2001).

 Another recent survey of a random sample found that 10% of LGB people (16% of lesbians and gay men) reported being fired or denied a job because of their sexual orientation (Gregory Herek, 2007).

Other National Samples

Two other national studies of non-random samples also found that self-reported experiences of discrimination were common and that respondents reported facing a variety of discrimination in the employment context.

- The most recent survey, conducted in 2006, found that 7% of the 662 LGB respondents had reported experiencing job discrimination at some point in their lives.
- A survey conducted at the end of 2005, found that 39% of the 1,205 LGBT respondents have experienced some level of harassment or discrimination in their

- workplace over the past five years (Lambda Legal and Deloitte 2006).
- Similar rates of discrimination were documented in a survey by Out & Equal in 2002, which found that 41% of participants had experienced discrimination in the workplace (2002).

Recent Surveys of Specific Areas

Eight other studies of sexual orientation discrimination surveyed narrower subgroups of the LGB population focusing on people in a particular geographic area. These studies recruit "convenience" samples, or samples of LGB people who are easy to locate and willing to return a survey. These survey respondents may not be representative of the larger population of LGB people. These studies also show experiences of perceived employment discrimination on the basis of sexual orientation are common. ¹

- 30% of LGBT people in Pennsylvania reported discrimination.
- 36% of New Yorkers reported employment discrimination during the five years prior to the 2001 survey.
- 11.2% of GB men in three southwestern cities reported experiencing employment, housing or insurance discrimination in the six months prior to the survey.
- 15% of GB Latino men in Los Angeles, New York City, and Miami reported experiencing employment discrimination.
- In a survey of LGB residents of Topeka, Kansas, 15%-41% reported employment discrimination and on-the-job harassment.
- 27% of the 195 northern Floridians surveyed reported experiencing employment discrimination.

¹ Two other surveys also indicate high levels of discrimination against LGBT people of color, although neither survey defined discrimination to be limited to, or even include, employment discrimination. In 2005 and 2007, the National Gay and Lesbian Task Force's Policy Institute released two reports on Asian Pacific American and Islander LGBT individuals showing that 75%-82% of the respondents from the two surveys reported experience with sexual orientation discrimination or prejudice of some kind (Alain Dang & Mandy Hu 2005; Alain Dang & Cabrini Vianney 2007). Another survey of participants from nine Black Pride events in 2000 by the Policy Institute found that 42% of black LGBT respondents reported having experienced discrimination or prejudice of some kind. (Battle et al. 2002).

- 30% of LGB people from fourteen of the sixteen counties across Maine reported experiencing discrimination in employment.
- 43% of Washington State Pride event attendees reported experiencing employment discrimination.
- 21% of the LGB attorneys in Minnesota law firms reported being denied employment, equal pay, equal benefits, a promotion, or another employment opportunity.
- LGBT members of the California State Bar reported that 26% had been denied a promotion, 15% received unequal pay, and 19% received poor work assignments.
- LG employees of the New Jersey Supreme Court reported that 17% were denied employment, 29% were teased or harassed, and 21% were given poor work assignments.

Surveys of Heterosexual Co-Workers

A small number of researchers have asked heterosexuals whether they have witnessed discrimination against their LGB peers. These studies have been limited to particular occupations, mainly the legal profession.

- In a survey of heterosexual attorneys in Minnesota law firms, 23% believe that LGBT attorneys were treated differently, with an additional 32% stating that they were not certain.
- New Jersey Court system employees reported seeing sexual orientation discrimination: 7% reporting witnessing discrimination in hiring, 10% witnessed verbal abuse or harassment of LGBT coworkers, and 6% reported witnessing discrimination in the distribution of work assignments.
- 30% of the judges and attorneys surveyed in Arizona believe that lesbians and gays were discriminated against in the legal profession.
- 12% to 14% of heterosexual political scientists reported witnessing antigay discrimination in academic employment decisions, such as hiring and tenure decisions.
- In Los Angeles, 24% of female heterosexual lawyers and 17% of male heterosexual

reported either having experienced or witnessed anti-gay discrimination.

Methods and Limitations of Surveys

Although these studies provide a useful snapshot of LGB individuals' perceptions, they have certain limitations. As already noted, the samples used for most studies were not representative of the larger LGB population. Many of these studies only surveyed individuals in a particular geographic region, occupation, or population group. Almost all were convenience samples, as opposed to random or probability samples. Individuals who have been subject to sexual orientation discrimination may have been more likely to participate in such surveys, skewing the rate of discrimination reported. Therefore, we cannot necessarily apply these findings to all LGB people.

Two other limitations related to these studies' reliance on perceptions of discrimination are worth noting. First, people's perceptions may not be accurate measures of actual discrimination. For example, individuals may misperceive employers' motivations behind hiring and promotion decisions, ascribing discriminatory motives to employers

when none existed. Alternatively, employers may conceal their discriminatory motives so well that LGB people perceive less discrimination than actually exists.

Heterosexual co-workers report witnessing discrimination against their LGB peers

Second, many of these studies had vague definitions

of "discrimination" and some did not define the term at all. In addition, the questions asking about employment discrimination were worded differently in each of the surveys. "Discrimination" included everything from denials of promotions to being subjected to "hard stares" because of one's sexual orientation (Martin P. Levine and Robin Leonard 1984; James M. Croteau and Julianne S. Lark 1995). The variations in definitions and the wording of questions may also explain why the studies found varying levels of perceived discrimination.

Table 2: Results of surveys measuring employment discrimination against LGB people on the basis of sexual orientation since 1999

Study	Year(s) Data Collected	Population	Method	% Reporting Discrimination Ever (unless otherwise noted)	Specific Types of Discrimination Experienced
Colvin R. (2004)	2003-2004	LGB people in Topeka, Kansas (n = 121)	Convenience Sample	NA	 15% fired 16% denied employment 11% denied a promotion 18% overlooked for additional responsibilities 24% teased or harassed 35% received harassing e-mails, letters, or faxes 41% verbal or physical abuse 16% vandalized workplace
Diaz <i>et al.</i> (2001)	1998-1999	GB Latino Men in New York, Miami, and Los Angeles (n = 912)	Convenience Sample	15%	
Empire State Pride Survey (2001)	2001	LGB people in New York State (n = 1,891)	Convenience Sample	36% experienced discrimination in the past 5 years	8% fired12% denied promotion10% negative performance evaluation27% verbally harassed7% physically harassed
Gross <i>et al.</i> (2000)	1999-2000	LG people in Pennsylvania (n = 3,014)	Convenience Sample	30%	
Henry J. Kaiser (2001)	2000	LGB people in 15 metro areas in U.S. (n = 405)	Random Sample	18% applying for and/or keeping a job	
Herek (2007)	2006	LGB people in U.S. (n = 662)	Random Sample	10% experienced job discrimination once in their life	
Huebner <i>et al.</i> (2004)	1996-1997	GB Men aged 18 to 27 in Phoenix, AZ, Albuquerque, NM and Austin, TX (n = 1,248)	Convenience Sample	11.2% experienced employment, housing, or insurance discrimination in a 6 month period	
Karp, B. and Human Rights Council of North Central Florida (1997)	1997	LGB people in Gainesville/ Alachua County Florida (n = 195)	Convenience Sample	27%	9% fired 15% denied employment 20% denied a promotion 16% bad job rating or evaluation
Lambda Legal & Deloitte (2006)	2005	LGBT people nationally (n = 1,205)	Convenience Sample	39% experienced discrimination/harassment in the past five years	19% denied a promotion

Study	Year(s) Data Collected	Population	Method	% Reporting Discrimination Ever (unless otherwise noted)	Specific Types of Discrimination Experienced
Mays <i>et al.</i> (2001)	1995	LGB people nationally (n = 73)	Random Sample	43%	8% fired 13% denied employment 11% denied a promotion
New Jersey Supreme Court (2001)	2000	LG New Jersey Court employees (n = 42)	Convenience Sample	NA	 17% denied employment 28% denied a promotion 21% negative performance evaluation 21% not given good work assignments 29% teased or harassed 10% received unequal pay
Out & Equal Advocates. Harris Interactive & Witeck Combs (2002)	2002	LGBT people nationally (n = 110)	Convenience Sample	41%	9% fired 8% pressured to quit 12% denied a promotion 23% teased or harassed 22% experienced other forms of discrimination
Seattle Office of Civil Rights (2006)	2006	LGBT people in Washington (n = 54)	Convenience Sample	43%	
State Bar of California (2006)	2005	LGBT California State Bar members (n = 155)	Convenience Sample	NA	26% denied a promotion19% not given good work assignments15% received unequal pay19% received unequal benefits
Task Force on Diversity in the Profession of the Minnesota State Bar Association (2006)	2005-2006	LGB attorneys in Minnesota (n = 51)	Convenience Sample	22%	
Wessler (2005)	2005	LGBT people in Maine (n = 90)	Convenience Sample	30%	

Surveys Measuring Discrimination on the Basis of Gender Identity or Transgender Status

Since 1996, a number of studies have found that large percentages of transgender persons report experiencing employment discrimination on the basis of their gender identity or transgender status. Details of these studies are presented in Table 3.

Convenience Samples

All of the surveys measuring employment discrimination against transgender people relied upon convenience samples. Only one was national in scope. The other studies focused on a particular geographic area or population group. Most were based on the transgender population in San Francisco. Despite these limitations, the studies consistently found that between 15% and 57% of transgender people report experiencing employment discrimination on the basis of transgender status or gender identity.

- Nationally, 37% reported experiencing employment discrimination.
- 25% of transsexuals from Northern California had difficulties getting a job.
- A study of 244 transsexuals in Los Angeles County found that 28% reported being fired based on their gender identity and 47% reported difficulty in finding a job.
- In a study of 248 transgender people of color in Washington, D.C., 15% reported losing a job because of their transgender status.
- 37-42% of gender variant persons in Illinois reported experiencing some type of employment discrimination.

- A study of male-to-female (MTF) transgender people of color in San Francisco found that 39% reported losing a job or a career opportunity because of their gender identity.
- 20% of transgender persons in Virginia reported employment discrimination, with 13% fired, 20% denied employment and 31% harassed at work.

The most recent survey of transgender individuals was conducted in 2006 by the San Francisco Bay Guardian and the Transgender Law Center (San Francisco Bay Guardian and Transgender Law Center 2006). The survey was specifically focused

on employment issues, using a very broad definition of being transgender, and sought to recruit a broad cross-section of San Francisco's transgender population. The study found that transgender 57% of the respondents surveyed experienced employment

15% to 57% of transgender people report experiencing employment discrimination

discrimination on the basis of their transgender status or gender identity. More specifically, of those surveyed, 18% reported being fired, 40% being denied employment, 19% being denied a promotion, and 22% being verbally harassed. In addition, 24% reported being sexually harassed, 14% lacked access to appropriate restrooms, 23% reported persistent use of their old name and/or pronoun, and 12% faced persistent questions about surgery. In other words, this survey found ample evidence of many forms of discrimination in what should be one of the most tolerant cities for transgender people in the United States.

Table 3: Results of surveys measuring employment discrimination against transgender people on the basis of transgender status or gender identity

Study	Year(s) Data Collected	Population	Method	% Reporting Discrimination Ever (unless otherwise noted)
Clements K., <i>et al.</i> (1999)	1997	MTFs in San Francisco (n = 392)	46% report losing a job or difficulty in getting a job	
Clements K, <i>et al.</i> (1999)	1997	FTMs in San Francisco (n = 123)	57% report losing a job, difficulty getting a job or job discrimination	
Lombardi <i>et al.</i> (2001)	1996-1997	Transgender people in the U.S. $(n = 402)$	37%	
Reback <i>et al.</i> (2001)	1998-1999	MTF Transsexuals in Los Angeles County (n = 244)	NA	29% fired 47% difficulty getting job
Sykes (1999)	1998	Transsexuals in Northern California (n = 232)	25% difficulties with getting a job because of gender issues	
Minter and Daley (2003)	2002	Transgender people in San Francisco $(n = 155)$	49%	
Plotner <i>et al.</i> (2002)	1995-2001	Transgender people in Illinois (n = 108)	37-42%	56% fired13% denied employment31% harassed
San Francisco Bay Guardian and Transgender Law Center (2006)	2006	Transgender people in San Francisco (n = 194)	57%	18% fired 40% denied employment 19% denied a promotion 22% verbally harassed 24% sexual harassed 11% health coverage issues 14% appropriate restroom access 23% use of old name/pronoun 12% questions about surgery 4% other
Sugano <i>et al.</i> (2006)	2000-2001	Transsexual Women (MTF) of Color in San Francisco ($n = 327$)	39% report loss of job or career opportunity	
Xavier <i>et al.</i> (2000 & 2005)	1999-2000	Transgender People of Color in Washington, D.C. (n = 248)	NA	15% fired (another 8% "unsure" if job lost due to discrimination)
Xavier <i>et al.</i> (2007)	2005-2006	Transgender People in Virginia (N = 350)	20%	13% fired 20% denied employment 31% harassed

Methodology and Limitations of Surveys of Transgender People

The surveys of transgender people summarized in Table 3 have many of the same limitations as the surveys summarizing the LGB population. For example, they were all based on convenience samples and are generally limited to surveying one city, San Francisco. In fact, only one was a national in scope. Although some surveys varied in how they defined discrimination, many of these surveys were based upon each other and deliberately used the same definition of discrimination. Thus, there may in fact be greater consistency among these surveys results than in others reviewed by this study.

These surveys also have some additional limitations. Perhaps the most notable one is the variance of the definition of the transgender population among the surveys. Some of the studies focused only on MTFs (male-to-female) or only on FTMs (female-to-male). Some only included those who self-identity as transsexuals; one only included pre-operative and post-operative transsexuals, while others included anyone who is visibly "gender variant," including those who identify as cross-dressers, drag queens, drag kings, effeminate males and gender queers. studies explicitly excluded those who identify in these groups from their definition of transgender.

Glossary of Terms

Table 3 and the studies it summarizes use a variety of terms to describe all or parts of the transgender community. These terms represent real differences in how the researchers defined the populations which they surveyed. Below is a short glossary of these terms.

Transgender: An umbrella term for people whose gender identity, expression, or behavior is different from that typically associated with their assigned sex at birth, including but not limited to transsexuals, cross-dressers, androgynous people, genderqueers, and gender non-conforming people.

Gender Identity: An individual's internal sense of being male, female, or something else. Since gender identity is internal, one's gender identity is not necessarily visible to others.

Transsexual: A term for people whose gender identity is different from their assigned sex at birth. Often, but not always, transsexual people alter their bodies through hormones or surgery in order to make it match their gender identity.

Cross-dresser: A term for people who dress in clothing traditionally or stereotypically worn by the other sex, but who generally have no intent to live full-time as the other gender.

Genderqueer: A term used by some individuals who identify as neither entirely male nor entirely female. Genderqueer is an identity more common among young people.

Gender non-conforming/gender variant: A term for individuals whose gender expression is different from the societal expectations based on their assigned sex at birth.

FTM: A person who has transitioned from "female-to-male," meaning a person who was assigned female at birth, but now identifies and lives as a male.

MTF: A person who has transitioned from "male-to-female," meaning a person who was assigned male at birth, but now identifies and lives as a female

Drag Queen: Generally used to refer to men who dress as women (often celebrity women) for the purpose of entertaining others at bars, clubs, or other events.

Drag King: Used to refer to women who dress as men for the purpose of entertaining others at bars, clubs, or other events.

These definitions are influenced by a variety of sources. *See* Letellier, Patrick. 2003. "Beyond He and She: A Transgender News Profile." *The Good Times*; Intersex Society of North America, www.isna.org; The Gay and Lesbian Alliance Against Defamation, www.glaad.org; The Gay, Lesbian and Straight Education Network, www.glsen.org; and Currah, Paisley and Shannon Minter. 2000. *Transgender Equality: A Handbook for Activists and Policymakers*. San Francisco: National Gay and Lesbian Task Force Policy Institute and National Center for Lesbian Rights.

Only three of these surveys focused specifically on employment discrimination or violence and discrimination against transgender people. Most are focused on HIV prevention, prevalence, and risk behaviors. Some even required participants to take an HIV-test. Others are more generally focused on the health and social service needs of the transgender population. As a result, many of these surveys deliberately over-represent clients of AIDS service organizations, other social services organizations, low income people, and commercial sex workers.

Finally, many of the samples may over-represent transgender people of color, although this is difficult to assess with the extremely limited information available about the demographics of the transgender population. Many of the studies had samples with high percentages of African-American and Latino/a respondents, and some were designed to focus on people of color. On the other hand, two of the surveys noted that they underrepresented people of color.

Another difference between the transgender studies in Table 3 and the LGB surveys

summarized in Table 2 is that over half of the transgender studies were based on face-to-face interviews, and all of the LGB studies were based on written questionnaires. It is difficult to assess the impact of the interview method on the responses collected. On the one hand, interviews might have resulted in less accurate information about employment discrimination if respondents admit experiences reluctant to discrimination. On the other hand, given that most of the surveys were also asking highly personal questions, such as about HIV-status, risky sexual behaviors, drug use, and suicide, respondents might have been desensitized to reporting stressful information such as experiences of discrimination and were, therefore, more likely to report discrimination they have experienced.

However, what was most notable about the entire set of transgender studies was the commitment of researchers to having transgender people included in every phase of their research—design of the survey instrument, recruitment, and interviewing. Almost all of the studies based on interviews used transgender people to conduct all or most of the interviews.

Administrative Complaints Filed About Discrimination

Surveys are not the only one way to study people's perception of discrimination. In those states that already prohibit sexual orientation discrimination, individuals can file complaints of discrimination, which provide a different way of measuring perceived discrimination. Reports by the General (now Office the Government Accounting Accountability Office) have summarized the number of complaints filed in states that outlaw sexual orientation discrimination (James Rebbe, Veronica Sandidge, and Richard Burkard 2002; Stefanie Weldon and Dayna K. Shah 2000; Author Unknown 1997).

In a report published in 2002, Rubenstein examined legal complaints filed in states that had outlawed sexual orientation discrimination. The report examined data from ten state-level agencies that recorded complaints regarding orientation discrimination in employment. Rubenstein found that the raw number of complaints for each state was small. For example, in 1995, only 23 people in Connecticut filed complaints alleging sexual orientation discrimination (William Rubenstein 2002).

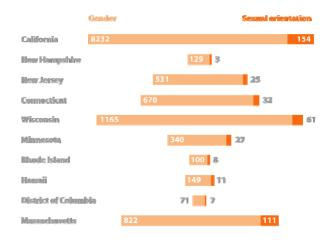
Although the actual number of sexual orientation discrimination complaints per gay person was small, they were roughly equivalent to the number of sex-based discrimination complaints per woman.

The average for the ten states was three complaints per 10,000 LGB people under the assumption that 5% of the U.S. population is LGB, compared with nine gender-related complaints per 10,000 women and eight race-related complaints per 10,000 people of color (Rubenstein 2002).

Rubenstein's research showed that complaint rates of sexual orientation discrimination were similar to complaints of sex or race discrimination. Because the complaints studied were not necessarily substantiated through adjudication, though, Rubenstein's study—like the survey-based studies—only measured perceived discrimination.

No similar study has been conducted for the states that currently prohibit gender identity discrimination. However, the most recent survey of transgender people in San Francisco found that although 57% of respondents had experienced employment discrimination on the basis of gender identity, only 12% had filed a complaint about the discrimination they experienced, and of those, only 3% had filed their complaint with an independent agency having the authority to enforce California's anti-discrimination law (Bay Guardian and TLC 2006).

Raw Data



Population-Adjusted Data



Evidence of Sexual Orientation Discrimination in Wage Gaps

Background

Economists and sociologists have used survey data on wages and sexual orientation to look for associations between LGB status and earnings, just as they have studied race and sex discrimination. The basic idea is that people who have the same job and personal characteristics should, on average, be paid the same wage. Applying this theory, if no discrimination exists, members of two different social groups who have the same characteristics should have the same average pay. If, after controlling for productive characteristics (education, occupation, location, experience,

LGB people file complaints of employment discrimination at similar rates to women and racial minorities

training, etc.) and other relevant social characteristics (marital status, sex, race), members of one group earn less than members of the other group, then most economists and sociologists would conclude that employers are discriminating against the lower earning group. In addition to

providing another perspective on the existence of discrimination, these studies also allow researchers to see whether discrimination translates into income loss and economic hardship.

Wage analyses are important but difficult to conduct because only a few of the studies that survey random population samples ask questions related to sexual orientation. Those that include questions on income and some measure of sexual orientation include the National Health and Social Life Survey ("NHSLS"), the General Social Survey ("GSS"), the United States Census, and the National Health and Nutrition Examination Survey ("NHANES III").

Conducted by the National Opinion Research Center at the University of Chicago, the NHSLS questioned participants in 1993 about their sexual attraction, sexual behavior, and sexual identity.

² This section relies on the analysis in M. V. Lee Badgett's "Discrimination Based on Sexual Orientation: A Review of the Literature in Economics and Beyond," in M. V. Lee Badgett and Jefferson Frank, eds. *Sexual Orientation Discrimination: An International Perspective.* London: Routledge.

The main drawback of NHSLS is its relatively small sample size of 3,432 (Edward O. Laumann *et al.* 1994). Therefore, many studies combine the NHSLS with the GSS, also conducted by the

National Opinion Research Center has conducted surveys regularly over the past two decades to assess the general public's social and political attitudes. In the late 1980's, the GSS began asking both men and women how many male and female sex partners they have had since the age of 18, and for a sub-sample, the sex of their partners in the last five years and in the past year.

One drawback of both the GSS and NHANES III is that the surveys only ask questions on sexual behavior, not sexual identity. Using sexual behavior data poses a challenge for interpretation: how many same-sex partners should be required before researchers categorize an individual as gay Researchers have taken different or lesbian? approaches to this question. For example, Badgett put individuals in the LGB category if they listed at least as many same-sex partners and opposite-sex partners since the age of 18 (M.V. Lee Badgett 1995; M.V. Lee Badgett 2001). Dan Black et al. (2003) ran three sets of analyses, defining LGB differently each time. They defined LGB based on (1) sexual behavior since age 18, (2) sexual behavior in the past year, and (3) sexual behavior in the last five years (Dan Black et al. 2003).

The Census provides the largest dataset for analyses of wages. In both the 1990 and 2000 Censuses, individuals had the option of indicating that they lived with a same-sex "unmarried partner." Researchers use that cohabitation status as a proxy for LGB sexual orientation.

Patterns in the Findings

The studies of sexual orientation's impact on wages reveal different patterns for gay men and for lesbians, as summarized in Table 4. The studies support the conclusion that sexual orientation discrimination lowers the wages of gay men. For lesbians, the findings are less clear, since the differential between lesbian and heterosexual women has varied across studies. Some explanations for that variance are considered below. One finding regarding lesbians is clear: lesbians consistently earn less than men. It seems

that gender discrimination has a greater impact on lesbians' wages than sexual orientation discrimination.

Nine studies using different datasets consistently show that gay and bisexual men earned 10% to 32% less than heterosexual men (Sylvia A. Allegretto and Michelle M. Arthur 2001; Badgett 1995; Badgett 2001; Nathan Berg and Donald Lien 2002; Black *et al.* 2000; Black *et al.* 2003; John M. Blandford 2003; Suzanne Heller Clain and Karen Leppel 2001; Marieka M. Klawitter and Victor Flatt 1998). Accounting for differences in occupations between gay/bisexual men and heterosexual men does not influence the wage gap much in either direction.³

However, a recent study of California data finds a somewhat different pattern. This study finds that gay men in California earn 2% to 3% less than heterosexual men (a statistically insignificant

difference), and bisexual men earn 10% to 15% less than heterosexual men (Christopher Carpenter 2005). However, these findings seem to be unique to California, as a subsequent study conducted by

Gay men earn 10% to 32% less than similarly qualified heterosexual men

the same author using NHANES III data, which like the GSS data ask questions about sexual behavior, found a 23%-30% income disadvantage for men who engage in same-sex sexual behavior (Carpenter 2007).

Table 4: Employment and Income Data for Gay Men from Wage Analyses Studies

Survey	Data Source	Wage Differential	LGB Definition
Allegretto & Arthur (2001)	1990 U.S. Census (5% PUMS)	14.4% penalty for gay unmarried partnered men compared to married heterosexual men; and 2.4% penalty compared to unmarried partnered heterosexual men.	Men with male unmarried partners.
Arabshebani et al. (2007)	2000 U.S. Census (5% PUMS)	9% penalty for gay men.	Men with male unmarried partners
Badgett (1995)	GSS 1989-1991	24% penalty for gay/bisexual men.	At least as many same-sex as different-sex sex partners since age 18.
Badgett (2001)	GSS & NHSLS 1989-1994	17% penalty for gay/bisexual men.	At least as many same-sex as different-sex sex partners since age 18.
Berg & Lien (2002)	GSS 1991-1996	22% penalty for gay/bisexual men.	Any same-sex sexual behavior in the past five years.
Black <i>et al</i> . (2000)	1990 U.S. Census (5% & 1% PUMS)	10% to 32% penalty for gay partnered men to married men.	Men with male unmarried partners.
Black <i>et al</i> . (2003)	GSS 1989-1996	13% to 19% penalty for gay men.	Various measures of same-sex sexual behavior.
Blandford (2003)	GSS & NHSLS 1991-1996	30% to 32% penalty for gay and bisexual men.	Various measures of same-sex sexual behavior plus marital status
Carpenter (2005)	2001 California Health Interview Survey; GSS 1988-2000	2% to 3% penalty for gay men (not statistically significant) and 10% to 15% penalty for bisexual men.	Self-reported gay, lesbian or bisexual sexual orientation (CHIS); same-sex partners in past five years (GSS).
Carpenter (2007)	1998-1994 NHANES III	23% to 30% penalty for gay men.	Any same-sex sexual behavior.
Clain & Leppel (2001)	1990 U.S. Census (1% PUMS)	22% penalty for men in same-sex couples compared to men not living with partners; and 16% penalty (if college educated) compared to married men.	Same-sex unmarried partners.
Klawitter & Flatt (1998)	1990 U.S. Census (5% PUMS)	13% to 31% penalty for male same-sex couples.	Men with male unmarried partners.

13

Comparing the wages of lesbians and heterosexual women yields less consistent results. Only one study, limited to the earliest GSS data, finds that being a lesbian or bisexual woman affects wages negatively, but that wage difference was statistically insignificant (Badgett 1995). All subsequent studies show that lesbians do not earn less than heterosexual women (Arabshebani *et al.* 2007; Badgett 2001; Berg and Lien 2002; Black *et al.* 2003; Blandford 2003; Carpenter 2005; Clain and Leppel 2001; Klawitter and Flatt 1998). However, the studies' conclusions vary on whether lesbians earn *more* than heterosexual women.

The studies' different results seem to depend on their definitions of lesbianism (Badgett 2001; Black et al. 2003). The studies that define sexual orientation on the basis of recent same-sex behavior (i.e., behavior within the past one to five years) find that lesbians earn more than their heterosexual counterparts, while studies of behavior since age 18 find no earnings advantage for lesbians (Black et al. 2003). Studies using

Lesbians consistently earn less than men, regardless of sexual orientation Census data on unmarried partners in 1990 show no statistically significant difference between earnings of lesbians and heterosexual women who work full-time (Klawitter and Flatt 1998). The fact that lesbians generally do not earn less

than heterosexual women does not imply the absence of employment discrimination. First, lesbians might make different decisions than heterosexual women since they are less likely to marry men—who on average have higher wages—or put their careers on hold to have children. As a result, lesbians might invest in more training or actual labor market experience than do heterosexual women. This increase in "human"

capital" may mask the effects of discrimination. Unfortunately, it is impossible to separate out those effects in existing data. Second, some evidence suggests that women are less likely to disclose their sexual orientation at work (Badgett 2001). Thus, the findings above might be different had there been a way to measure these factors for lesbians. With better controls, it is possible that we would see that lesbians earn less than heterosexual women with the same actual experience.

Finally, we note that this kind of statistical method has been used in studies of race and sex discrimination to see if differences in other important job outcomes also differ by group membership. In particular, economists and sociologists have analyzed the probability of receiving a promotion, of having a high status occupation, of being employed, and of being unemployed to see if members of stigmatized groups experience a disadvantage. To date, we know of only one such study related to sexual orientation. In a study using Census 2000 data. Arabshebani et al. (2007) found that gay men are less likely to be employed than heterosexual men after controlling for age, education, race, and health status, but lesbians are more likely to be employed than are heterosexual women. However, the lesbian employment difference resulted from choices made probably heterosexual women to withdraw from the labor force rather than from employers favoring lesbians for jobs.

Table 5: Employment and Income Data for Lesbian Women from Wage Analyses Studies

I GDIC C. LIII	progrincine and r	ilooille Data for Ecopiali v	voillell from wage Analyses stad
Survey	Data Source	Wage Differential	LGB Definition
Arabshebani et al. (2007)	2000 U.S. Census (5% PUMS)	14% premium for lesbian women.	Women with female unmarried partners
Badgett (1995)	1989-1991 GSS	18% less (evaluating the interaction between GLB and potential experience term at mean – not statistically significant).	At least as many same-sex partners as different-sex sex partners since age 18.
Badgett (2001)	1989-1994 GSS & NHSLS	11% premium for lesbian/bisexual women (not statistically significant).	At least as many same sex partners as different-sex partners since age 18.
Berg & Lien (2002)	1991-1996 pooled GSS	30% premium for lesbian/bisexual women.	Any same-sex sexual behavior in the past five years.
Black <i>et al</i> . (2003)	1989-1996 GSS	6% to 27% premium for lesbian women.	Various measures of same-sex sexual behavior.
Blandford (2003)	1991-1996 pooled GSS	17% to 23% premium for lesbian and bisexual women.	Various measures of same-sex sexual behavior plus marital status
Carpenter (2005)	2001 California Health Interview Survey	CHIS: 2.7% penalty (statistically insignificant) for lesbians and 10.6% penalty for bisexual women; GSS: 31% premium for lesbians and 7% penalty for bisexual women (not statistically significant).	Self-reported gay, lesbian or bisexual sexual orientation (CHIS); same-sex partners in past five years (GSS).
Clain & Leppel (2001)	1990 U.S. Census (1% PUMS)	2.2% penalty compared to women without partners or spouses.	Women with female unmarried partners
Klawitter & Flatt (1998)	1990 U.S. Census (5% PUMS)	No statistically significant difference for those working full-time.	Women with female unmarried partners

Measuring the Effects of Antidiscrimination Laws: A Wage-Based Approach

There have been very few attempts to measure the effectiveness of sexual orientation anti-discrimination laws. Klawitter and Flatt (1998) used Census data to compare wages of gays and lesbians in various jurisdictions—some had sexual orientation antidiscrimination laws while others did not. After controlling for individual and location characteristics, the study found no evidence of a direct relationship between antidiscrimination laws and average earnings for people in same-sex couples or on the wage gap between partnered gay men and married heterosexual men (Klawitter and Flatt 1998).

Since many of the laws had not been in force for very long when the 1990 Census was administered, Klawitter and Flatt's study does not necessarily mean that antidiscrimination laws have no effect. In addition, the laws' positive effects may not be quantifiable through wage analyses. For example, the laws may make it easier for gays and lesbians to come out at work, improve intraoffice dynamics, or help gays and lesbians to achieve a greater sense of dignity.

Incomes of Transgender People

There have been no published studies to date like those described above analyzing the wage

differences between transgender and non-transgender people. The most significant obstacle is the lack of available data. The NHSLS, the GSS, and the United States Census do not ask questions about gender identity, so researchers cannot identify transgender people.

Transgender people report high unemployment rates and low earnings, and 22% to 64% report incomes of less than \$25,000 per year

However, а number of convenience samples of transgender people, including some of those summarized in Table 3 above, indicate that large percentages of the transgender population are unemployed and have incomes far below the national average. Although these surveys share the limitations described above—overrepresentation of clients of AIDS service organizations, other social service organizations, people of color, and commercial sex workers-the studies are consistent in their In all, between 6% and 60% of transgender people report being unemployed, and 22% to 64% report incomes of less than \$25,000 per year (see Table 6).

Table 6: Employment and Income Data from Surveys of Transgender People

Survey	Year(s)	Sample	Unemployment People	Annual income
	Data Collected			
Bockting <i>et al.</i> (2005)	1997-2002	Transgender People in Minnesota (n = 207)	NA	22% below poverty line
Clements K. <i>et al.</i> (1999)	1997	MTFs and FTMS in San Francisco (n = 515)	19% of FTM 60% of MTF (most common way of "obtain money in past 6 months" was part- or full-time employment for 40%)	
Lombardi <i>et al</i> . (2001)	1996-1997	Transgender people in the U.S. $(n = 402)$	6%	37% less than \$25,000
Kenagy (2005)	1997	Transgender People in Philadelphia (n = 81)	59% (do not currently have an employer)	56% less than \$15,000
Kenagy and Bostwick (2005)	2000-2001	Transgender People in Chicago (n = 111)	34% (do not currently have an employer)	40% less than 20,000
Minter and Daley (2003)	2002	Transgender people in San Francisco (n = 155)	NA	64% less than \$25,000
Reback <i>et al.</i> (2001)	1998-1999	MTF Transsexuals in Los Angeles County (n = 244)	50%	50% less than \$12,000
San Francisco Bay Guardian and Transgender Law Center (2006)	2006	Transgender people in San Francisco (n = 194)	35% (defined as not included those on SSI or SSDI, but include indicating unemployment insurance, general assistance, other source of income or no income) (only 25% working FT and 16% working PT)	59% less than \$15,300
Sykes (1999)	1998	Transsexuals in Northern California (n = 232)	28%	NA
Xavier <i>et al.</i> (2005)	1999-2000	Transgender People of Color in Washington, D.C. (n = 248)	35% (of the sample over 19)	64% less than \$15,000 (of the sample over 19)
Xavier <i>et al.</i> (2007)	2005-2006	Transgender People in Virginia (N = 350)	9%-24%	39% less than \$17,000

Controlled Experiments

Background

Researchers have looked for ways to assess more directly whether discrimination exists. controlled experiments, researchers compare treatment of LGB people and treatment of heterosexuals by manufacturing scenarios in which research subjects interact with actual or hypothetical people who are coded as gay or straight. Those interactions are then observed and analyzed for differences. For instance, in some studies researchers distribute profiles of job applicants (including résumés, photographs, and/or other materials) to subjects. Each profile is controlled to reveal the applicant's sexual orientation. In other words, gay and non-gay profiles are designed to be exactly the same, except for the labeling of one or more job applicants or customers as gay. Therefore. researchers can be confident that differential treatment is motivated by discrimination. Researchers then compare the rate of interview offers and other outcomes that might differ by sexual orientation if discrimination occurs.

This method is used extensively in studies of racial housing discrimination and has been applied more frequently in recent years in studies of racial employment discrimination. A review of the academic literature found several controlled experiments that assessed differential treatment on the basis of sexual orientation. Most of these experiments focus on differential treatment in employment; two studies focused on public accommodations.

Studies of Employment

A survey of the published literature on employment discrimination found five audited experiments which showed sexual orientation discrimination; a sixth did not. Because each of the studies were context-specific, they are difficult to compare.

The first known audit experiment was conducted by Barry Adam (1981), who sent out two nearly identical résumés from fictitious law students to Ontario law firms. One résumé was coded as gay by stating that the candidate was active in the "Gay People's Alliance." The gay-coded candidate

received fewer interview invitations. Unfortunately, Adams did not test for statistical significance, thus limiting the persuasiveness of his report. And as discussed later, the measured discrimination effect may have been skewed by bias against social activists.

Following Adam's study, Horvath and Ryan (2003) conducted one of the three employment-focused experiments conducted in the United States to

date. They designed résumés for a technical writer position. The résumés were then rated by undergraduate students—not by actual employers. The demographics of the participants—77% of the 236 participants were white women—

Experiments show consistent discrimination against gay and lesbian applicants

were also not representative of the undergraduate population or the larger U.S. population. The students rated the heterosexual man the highest (84.87 on a 100-point scale), followed by the homosexual woman (80.76), the homosexual man (80.38), and then the heterosexual woman (76.2) (Horvath and Ryan 2003). Like the wage studies, gay men and lesbians were disadvantaged relative to heterosexual men, but lesbians were perceived as more qualified than heterosexual women. The small advantage for heterosexual men might have resulted from the fact that college students show less prejudice toward lesbians and gay men than the general population.

Another study by economist Doris Weichselbaumer (2003) found evidence of discrimination against Austrian lesbians when compared heterosexual women. The study sent responses to job ads in Austria for four applicants: a feminine heterosexual woman, a masculine heterosexual woman, a feminine lesbian, and a masculine lesbian. Conforming to local practice, Weichselbaumer included a photograph, school transcript, reference letters, and a résumé for each applicant. The femininity or masculinity of the applicants was represented in the photographs and in hobbies listed in the résumés. Lesbianism was represented by a résumé listing of past managerial experience within a gay organization. masculine and feminine lesbians received fewer interview invitations than heterosexuals (Weichselbaumer 2003). There was no statistically significant difference between the two groups of

lesbians, suggesting that even feminine lesbians experience discrimination in the labor market.

The fourth experiment was conducted by Crow, Fok, and Hartman (1988). Unlike the previous experiments, this study measured bias but not necessarily discrimination. Managers supervisors in both private and public sector industries of a southern U.S. city were asked to select six out of eight candidates for a fictitious accounting position. The researchers only gave the subjects information on the candidates' race, sex, and sexual orientation, and the subjects were told that all affirmative action guidelines had been fulfilled, leaving them free to discriminate. other words, this study forced subjects to resort to biases to determine which two candidates to exclude. This experiment found that, regardless of sex and race, homosexuals were less likely to be selected than heterosexuals (Crow 1988). contrast to wage analyses, this experiment showed that white heterosexual women were the most likely to be selected-more likely than white homosexual women and even white heterosexual men.

In a study published in 2002, Michelle Hebl and colleagues sent eight male and eight female undergraduate and graduate students to apply for jobs at retail stores. The interactions were taped by a concealed recording device. Half of the time the confederates wore a baseball cap with the words "Gay and Proud"; the other half of the time the same confederates wore caps that read "Texan and Proud." The researchers analyzed measures of "formal discrimination": job availability, permission to complete a job application, job callbacks, and permission to use the bathroom. They also analyzed measures of "interpersonal discrimination": interaction duration, number of words spoken during the interaction, negativity perceived by the confederates, employer interest perceived by the confederates, and employer negativity perceived by reviewers of the recorded tapes. The researchers found that, on average, confederates wearing the gay cap did not suffer from formal discrimination, perhaps because the outcome measures captured only a few measures available at the beginning of the job hiring process. But the researchers did find that the gay-labeled interpersonal applicants experienced discrimination. Because all of the stores were in the same mall area of a Texas city, this study's results may not be indicative of broader discriminatory patterns (Hebl et al. 2002).

The sixth study, conducted by Van Hoye and Lievens (2003) in Belgium, found no significant signs of sexual orientation discrimination. The researchers distributed candidate profiles to human resource professionals in consultancy firms and companies' internal human resource departments. The subjects were given extensive information on both the candidates (personal data, education and professional experience, and personality) as well as an extensive job description (a description of the company, a car parts manufacturer; the job title, Human Resources Manager; the job contents, knowledge, skills, and abilities required; and the benefits offered by the company) (Van Hoye and Lievens 2003). The study found that sexual orientation did not have a significant effect on hiring rates.

There are some possible explanations why this Belgian study found no discrimination, unlike the other experimental studies. Commentators have hypothesized that decision-makers are most likely to resort to bias and stereotypes when they have limited information regarding the job candidate and/or the job opening (Van Hoye and Lievens 2003; Henry Tosi and Steven Einbender 1985; H. Kristl Davison and Michael Burke 2000). Because this study provided its subjects with so much information—perhaps an unrealistic amount of information—the subjects may have been less inclined to resort to biases than usual. Another explanation for the apparent lack of discrimination is that human resource professionals are not representative of other people who make interviewing and hiring decisions, for example hiring managers, and human resource managers might be particularly attuned to laws forbidding discrimination. Similarly, the fictitious job opening was in the field of human resources, which again, may not be representative of other fields. Finally, geographic location—Belgium—may particularly hospitable to gay people; after all, Belgium was the second country to legalize samesex marriage.

Studies of Public Accommodations

In a study published in 1996, Walters and Curran sent three couples—male/male, female/female, and female/male—and an observer to 20 retail stores in an indoor mall (1996). All couples followed the same script, which directed them to hold hands, smile at each other, and request help from sales staff, etc. The couples and the observer found that, on average, retail staff waited

longer before helping female/female (4 min. 18 sec.) and male/male (3 min. 51 sec.) couples, compared to female/male couples (1 min. 22 sec.) (Walter and Curran 1996). In addition, retail staff talked about the same-sex couples and subjected them to staring, pointing, laughter, and rudeness. When same-sex couples interacted with staff, the above signals of negative feelings emerged 10% to 75% of the time (staff were rude to female/female couples 10% of the time; staff stared at male/male couples 75% of the time) (Walter and Curran 1996). None of the male/female couples were subjected to any of those negative signals.

In a second study, Jones (1996) took the auditing methodology and applied it to another public accommodations context. He sent letters to 320 hotels around the country. The letters were signed by either a same-sex couple or an opposite-sex couple, who requested a room with one bed. Jones found that same-sex couples received less positive responses than opposite-sex couples; the difference was statistically significant (Jones 1996).

Issues Related to Interpretation of Results

While well-designed experiments have provided convincing evidence of differential treatment of LGB as compared with heterosexuals, controlled experiments also have some limitations. They are generally limited to a single context (such as entry-level jobs or retail interactions) or geographic location. They do not work well for studying discrimination in some important contexts, such as access to high status jobs that involve internal hiring processes or the presence of relatively rare skills or experience.

Furthermore, designing controlled experiments can be difficult. One particular challenge is determining how to code the confederates' sexual orientation. Researchers use certain traits to code confederates as either LGB or heterosexual. However, those traits may be coded for more than just sexual orientation. For example, a researcher may choose to code a confederate as gay by having him wear a pin reading "gay and proud." However, that pin may actually also indicate political activism as well as sexual orientation, and some subjects may discriminate on the basis of political activism.

Therefore, the experimental studies provide convincing evidence that sexual orientation discrimination exists, but we cannot use these studies to predict the likelihood of discrimination in other contexts.

Conclusions

Overall, the existing research on sexual orientation discrimination provides consistent and compelling evidence that discrimination against LGBT people exists:

- LGBT individuals have reported experiences of discrimination based on their own sexual orientation and gender identity, both to researchers and, in some cases, to enforcement agencies charged with investigating claims of discrimination.
- Heterosexual people have reported observing discrimination based on sexual orientation.
- Wages of gay men are lower than wages of heterosexual men with the same personal and job characteristics.
- The best available data suggests that transgender people experience very high unemployment rates and that large percentages have very low incomes.
- Employers, sales clerks, and other observers have treated LGB job applicants or customers differently from heterosexuals.

The wage studies and experiments also demonstrate that discrimination is not benign. Lower incomes and difficulty in getting or keeping a job create direct disadvantages for LGBT people who have experienced discrimination in the workplace.

- Adam, Barry D. 1981. "Stigma and Employability: Discrimination by Sex and Sexual Orientation in the Ontario Legal Profession." *The Canadian Review of Sociology and Anthropology* 18(2): 216-221.
- Allegretto, Sylvia A. and Michelle M. Arthur. 2001. "An Empirical Analysis of Homosexual/Heterosexual Male Earnings Differentials: Unmarried and Unequal?" *Industrial and Labor Relations Review* 54(3): 631-646.
- APA Committee on the Status of Lesbians and Gays in the Profession. 1995. "Report on the Status of Lesbians and Gays in the Political Science Profession." *PS: Political Science and Politics* 28(3):561-572.
- Arabshebani, G. Reza, Alan Marin and Jonathan Wadsworth. 2007. "Variations in Gay Pay in the USA and the UK," in M. V. Lee Badgett and Jefferson Frank, eds. *Sexual Orientation Discrimination: An International Perspective*. London: Routledge.
- Author Unknown. 1997. Sexual-Orientation-Based Employment Discrimination: States' Experience with Statutory Prohibitions. Washington, DC: U.S. General Accounting Office.
- Badgett, Lee, Colleen Donnelly, and Jennifer Kibbe. 1992. *Pervasive Patterns of Discrimination Against Lesbians and Gay Men: Evidence from Surveys Across the United States*. Washington, DC: National Gay & Lesbian Task Force Policy Institute.
- Badgett, M. V. Lee. 1995. "The Wage Effects of Sexual Orientation Discrimination." 49 *Industrial and Labor Relations Review* 48(4): 726-739.
- Badgett, Lee. 1997. "Vulnerability in the Workplace: Evidence of Anti-Gay Discrimination." *Angles: The Policy Journal of the Institute for Gay and Lesbian Strategic Studies* 2(1): 1-4.
- Badgett, M. V. Lee. 2001. *Money, Myths, and Change: The Economic Lives of Lesbians and Gay Men.* Chicago: University of Chicago Press.
- Badgett, M. V. Lee. 2007. "Discrimination Based on Sexual Orientation: A Review of the Literature in Economics and Beyond," in M. V. Lee Badgett and Jefferson Frank, eds. *Sexual Orientation Discrimination: An International Perspective*. London: Routledge.
- Battle, Juan, Cathy J. Cohen, Dorian Warren, Gerard Fergerson, and Suzette Audam. 2002. *Say It Loud I'm Black and I'm Proud: Black Pride Survey 2000.* New York: National Gay and Lesbian Task Force Policy Institute. http://thetaskforce.org/downloads/reports/reports/SayItLoudBlackAndProud.pdf (accessed January 2007).
- Berg, Nathan and Donald Lien. 2002. "Measuring the Effect of Sexual Orientation on Income: Evidence of Discrimination?" *Contemporary Economic Policy* 20(4): 394-414.
- Black, Dan A., Gary J. Gates, Seth G. Sanders, and Lowell J. Taylor. 2000. "Demographics of the Gay and Lesbian Population in the United States: Evidence from Available Systematic Data Sources." *Demography* 37(2): 139-154.
- Black, Dan A., Hoda R. Makar, Seth G. Sanders, and Lowell J. Taylor. 2003. "The Effects of Sexual Orientation on Earnings." *Industrial and Labor Relations Review* 56(3): 449-469.
- Blandford, John M. 2003. "The Nexus of Sexual Orientation and Gender in the Determination of Earnings." *Industrial and Labor Relations Review* 56(4): 622-642.

- Bockting, Walter, Chiung-Yu Huang, Hua Ding, Beatrice Robinson, and Simon Rosser. 2005. "Are Transgender Persons at Higher Risk for HIV Than Other Sexual Minorities? A Comparison of HIV Prevalence and Risks." *International Journal of Transgenderism.* 8(2/3): 123-131.
- Carpenter, Christopher. 2005. "Self-Reported Sexual Orientation and Earnings: Evidence from California." *Industrial and Labor Relations Review* 58(2): 258-273.
- Carpenter, Christopher. 2007. "Revisiting the Income Penalty for Behaviorally Gay Men: Evidence from NHANES III." Labor Economics 14(1): 25-34.
- Clain, Suzanne Heller and Karen Leppel. 2001. "An Investigation into Sexual Orientation Discrimination as an Explanation for Wage Differences." *Applied Economics* 33(1): 37-47.
- Clements, Kristin, Mitchell Katz, and Rani Marx. 1999. *The Transgender Community Health Project:*Prevalence of HIV Infection in Transgender Individuals in San Francisco. San Francisco: San Francisco: Department of Health. http://hivinsite.ucsf.edu/InSite.jsp?doc=2098.461e (accessed April 2007).
- Colvin, Roddrick. 2004. *The Extent of Sexual Orientation Discrimination in Topeka, KS.* New York: National Gay and Lesbian Task Force Policy Institute. http://www.thetaskforce.org/downloads/reports/reports/TopekaDiscrimination.pdf (accessed January 2007).
- Croteau, James M. and Julianne S. Lark. 1995. "On Being Lesbian, Gay, or Bisexual in Student Affairs: A National Survey of Experiences on the Job." NASPA Journal 32(3): 189-197.
- Croteau, James M. 1996. "Research on the Work Experiences of Lesbian, Gay, and Bisexual People: An Integrative Review of Methodology and Findings." *Journal of Vocational Behavior* 48(2): 195-209.
- Crow, Stephen M., Lillian Y. Fok and Sandra J. Hartman. 1988. "Who is at Greatest Risk of Work-related Discrimination—Women, Blacks, or Homosexuals?" *Employee Responsibilities and Rights Journal* 11(1): 15-26.
- Currah, Paisley and Shannon Minter. 2000. *Transgender Equality: A Handbook for Activists and Policymakers*. San Francisco: National Gay and Lesbian Task Force Policy Institute and National Center for Lesbian Rights.
- Davison, H. Kristl and Michael J. Burke. 2000. "Sex Discrimination in Simulated Employment Contexts: A Meta-analytic Investigation." *Journal of Vocational Behavior* 56: 225.
- Dang, Alain and Mandy Hu. 2005. *Asian Pacific American Lesbian, Gay, Bisexual, and Transgender People: A Community Portrait*. New York: National Gay and Lesbian Task Force Policy Institute. http://www.thetaskforce.org/downloads/APAstudy.pdf (accessed January 2007).
- Dang, Alain and Cabrini Vianney. 2007. *Living in the Margins: A National Survey of Lesbian, Gay, Bisexual and Transgender Asian and Pacific Islander Americans*. New York: National Gay and Lesbian Task Force Policy Institute. http://www.thetaskforce.org/downloads/reports/reports/API_LivingInTheMargins.pdf (accessed May 2007).
- Diaz, Rafael M., George Ayala, Edward Bein, Jeffe Henne and Barbara V. Marin. 2001. "The Impact of Homophobia, Poverty, and Racism on the Mental Health of Gay and Bisexual Latino Men: Findings from 3 U.S. Cities." *American Journal of Public Health* 91(6): 927-932.
- Durkin Jennifer. 1998. "Queer Studies I: An Examination of the First Eleven Studies of Sexual Orientation Bias by the Legal Profession." *UCLA Women's Law Journal* 8: 343-377.

- Empire State Pride Agenda. 2001. *Anti-Gay/Lesbian Discrimination in New York State*. New York: Empire State Pride Agenda. http://www.prideagenda.org/pdfs/survey.pdf (accessed January 2007).
- Fox, Sarah D. 1999. *Gender Expression as a Basis for Employment Discrimination in Gay, Lesbian and Bisexual Populations*. Columbus: National Transgender Advocacy Coalition. http://web.archive.org/web/20000817134208/www.ntac.org/ge01.html (accessed April 2007).
- The Gay and Lesbian Alliance Against Defamation, www.glaad.org.
- The Gay, Lesbian and Straight Education Network, www.glsen.org.
- Gross, Larry, Steven K. Aurand, and Rita Addessa. 2000. *The 1999-2000 Study of Discrimination and Violence Against Lesbian Women and Gay Men in Philadelphia and the Commonwealth of Pennsylvania: The Philadelphia Lesbian and Gay Task Force.* Philadelphia: Philadelphia Lesbian and Gay Task Force.
- Hebl, Michelle R., Jessica Bigazzi Foster, Laura M. Mannix and John Dovidio. 2002. "Formal and Interpersonal Discrimination: A Field Study of Bias Toward Homosexual Applicants." *Personality and Social Psychology Bulletin* 28(6): 815-825.
- Henry J. Kaiser Family Foundation. 2001. *Inside-OUT: A Report on the Experiences of Lesbians, Gays and Bisexuals in America and the Public's Views on Issues and Policies Related to Sexual Orientation*. Menlo Park: The Henry J. Kaiser Family Foundation. http://www.kff.org/kaiserpolls/3193-index.cfm (accessed January 2007).
- Herek, Gregory M. 2007. "Hate Crimes and Stigma-Related Experiences Among Sexual Minority Adults in the United States: Prevalence Estimates from a National Probability Sample." *Journal of Interpersonal Violence,* forthcoming.
- Horvath, Michael and Ann Marie Ryan. 2003. "Antecedents and Potential Moderators of the Relationship Between Attitudes and Hiring Discrimination on the Basis of Sexual Orientation." Sex Roles 48(3/4): 115-130.
- Huebner, David M., Gregory M. Rebchook, and Susan M. Kegeles. 2004. "Experiences of Harassment, Discrimination, and Violence Among Young Gay and Bisexual Men." *American Journal of Public Health* 94(7): 1200-1203.
- Jones, David A. 1996. "Discrimination Against Same-Sex Couples in Hotel Reservation Policies," in Daniel L. Wardlow, ed. *Gays, Lesbians, and Consumer Behavior: Theory, Practice and Research Issues in Marketing*; published simultaneously in *Journal of Homosexuality* 31(1/2): 153-159.
- Karp, Bob. 1997. *Gainesville/Alachua County Gay and Lesbian Community Survey*. Florida: Human Rights Council of North Central Florida. On file with the Williams Institute of Sexual Orientation Law and Public Policy.
- Kenagy, Gretchen P. 2005. "The Health and Social Service Needs of Transgender People in Philadelphia." *International Journal of Transgenderism.* 8(2/3): 49-56.
- Kenagy, Gretchen P. and Wendy B. Bostwick. 2005. "Health and Social Service Needs of Transgender People in Chicago." *International Journal of Transgenderism.* 8(2/3): 57-66.
- Klawitter, Marieka M. and Victor Flatt. 1998. "The Effects of State and Local Antidiscrimination Policies on Earnings for Gays and Lesbians." *Journal of Policy Analysis and Management* 17(4): 658-686.
- Lambda Legal and Deloitte Financial Advisory Services LLP. 2006. 2005 Workplace Fairness Survey. http://data.lambdalegal.org/pdf/641.pdf.

- Laumann, Edward O., John H. Gagnon, Robert T. Michael, and Stuart Michaels. 1994. *The Social Organization of Sexuality: Sexual Practices in United States*. Chicago: University Of Chicago Press.
- Letellier, Patrick. 2003. "Beyond He and She: A Transgender News Profile." *The Good Times*, January 9. http://www.tgcrossroads.org/news/archive.asp?aid=584 (accessed April 2007).
- Levine, Martin P. and Robin Leonard. 1984. "Discrimination against Lesbians in the Work Force." Signs 9: 700-710
- Lombardi, Emilia L., Riki A. Wilkins, Dana Priesing, Diana Malouf. 2001. "Gender Violence: Transgender Experiences with Violence and Discrimination." *Journal of Homosexuality* 42(1): 89-101.
- Mandel, Joseph D. *et al.* 1994. *Los Angeles County Bar Association Committee on Sexual Orientation Bias Report on Sexual Orientation Bias.* Los Angeles: Los Angeles County Bar Association.
- Mays, Vickie and Susan Cochran. 2001. "Mental Health Correlates of Perceived Discrimination Among Lesbian, Gay, and Bisexual Adults in the United States." *American Journal of Public Health* 91(11): 1869-1876.
- Minter, Shannon and Christopher Daley. 2003. *Trans Realities: A Legal Needs Assessment of San Francisco's Transgender Communities.* San Francisco: National Center for Lesbian Rights and Transgender Law Center.
- New Jersey Supreme Court. 2001. *Task Force on Sexual Orientation Issues: Final Report*. Trenton: Supreme Court of New Jersey, Task Force on Gay & Lesbian Issues.
- Out & Equal Workplace Advocates, Witeck-Combs Communications and Harris Interactive. 2003. *Gays and Lesbians Face Persistent Workplace Discrimination and Hostility Despite Improved Policies and Attitudes in Corporate America*. Rochester: HarrisInteractive.com.
- Plotner, Beth, Miranda Stevens-Miller, Tina Wood-Sievers. 2002. *6th Report on Discrimination and Hate Crimes Against Gender Variant People.* Chicago: It's Time, Illinois.
- Reback, Cathy J., Paul A. Simon, Cathleen C. Bemis, and Bobby Gaston. 2001. *The Los Angeles Transgender Health Study: Community Report.* Los Angeles: Authors.
- Rebbe, James, Veronica Sandidge, and Richard Burkard. 2002. *Sexual Orientation-Based Employment Discrimination: States' Experience with Statutory Prohibitions*. Washington, DC: U.S. General Accounting Office. http://www.gao.gov/new.items/d02878r.pdf (accessed April 2007).
- Rubenstein, William B. 2002. "Do Gay Rights Laws Matter?: An Empirical Assessment." *Southern California Law Review* 75: 65-119.
- San Francisco Bay Guardian and Transgender Law Center. 2006. *Good Jobs NOW! A Snapshot of the Economic Health of San Francisco's Transgender Communities*. San Francisco: Transgender Law Center and Guardian.
- Seattle Office for Civil Rights. 2006. *Opinion Survey of a Small Sample of Participants at Pride 2006*. Seattle: Seattle Office of Civil Rights. http://www.seattle.gov/scsm/documents/Pride06SexualOrient_Opinion_Survey_Final.doc (accessed April 2007).
- State Bar of Arizona. 1999. *Report to the Board of Governors from its Gay and Lesbian Task Force*. Tuscon: State Bar of Arizona.

- State Bar of California. 2006. *Challenges to Employment and the Practice of Law Facing Attorneys from Diverse Backgrounds: Results from a 2005 Online Poll of California Attorneys.* San Francisco: Center for Access and Fairness, the State Bar of California.
- Sugano, Eiko, Tooru Nemoto, and Don Operario. 2006. "The Impact of Exposure to Transphobia on HIV Risk Behavior in a Sample of Transgender Women of Color in San Francisco." *AIDS and Behavior* 10(2): 217-225.
- Sykes, Deanna L. 1999. "Transgender People: An Invisible Population." California HIV/AIDS Update 12(1):1-6
- Task Force on Diversity in the Profession. 2005 Self-Audit for Gender and Minority Equity: A Research Study of Minnesota Law Firms, Non-Firm Employers and Individual Lawyers. Minneapolis: Minnesota State Bar Association. http://www2.mnbar.org/committees/DiversityTaskForce/Diversity%20Report%20Final.pdf (accessed April 2007).
- Tosi, Henry L. and Steven W. Einbender. 1985. "The Effects of the Type and Amount of Information in Sex Discrimination Research: A Meta-Analysis." *Academy of Management Journal* 28(3): 712-723.
- Van Hoye, Greet and Filip Lievens. 2003. "The Effects of Sexual Orientation on Hirability Ratings: An Experimental Study." *Journal of Business and Psychology* 18(1) 15-30.
- Walters, Andrew S., and Maria-Cristina Curran. 1996. "Excuse Me, Sir? May I Help You and Your Boyfriend?": Salespersons' Differential Treatment of Homosexual and Straight Customers."
- Weichselbaumer, Doris. 2003. "Sexual Orientation Discrimination in Hiring." Labour Economics 10: 629-642.
- Weldon, Stefanie and Dayna K. Shah. 2000. Sexual-Orientation-Based Employment Discrimination: States' Experience with Statutory Prohibitions Since 1997. Washington, DC: U.S. General Accounting Office. http://www.hrc.org/Content/NavigationMenu/HRC/Get_Informed/Federal_Legislation/Employment_Non-Discrimination_Act/Quick_Facts2/GAO_report04282000.pdf (accessed April 2007).
- Wessler, Stephen. 2005. *Discrimination Against Gay, Lesbian, Bisexual and Transgender Individuals in Maine.*Portland: Center for the Prevention of Hate Violence.
- Xavier, Jessica M. 2000. *The Washington, DC. Transgender Needs Assessment Survey Final Report for Phase Two.* Washington, DC: Administration for HIV/AIDS of the District of Columbia. 2000. http://www.gender.org/resources/dge/gea01011.pdf (accessed April 2007).
- Xavier, Jessica M. and Ron Simmons. 2005. "A Needs Assessment of Transgender People of Color Living in Washington, DC." *International Journal of Transgenderism* 8(2/3): 31-47.
- Xavier, Jessica M., Julie A. Hannold, Judith Bradford, and Ron Simmons. 2007. *The Health, Health-related Needs, and Lifecourse Experiences of Transgender Virginians*. Richmond: Division of Disease Prevention through the Centers for Disease Control and Prevention, Virginia Department of Health.

Acknowledgements

We thank Darcy Pottle and Gary Gates for their help in preparing the report. The Williams Institute thanks the Arcus Foundation, the Gill Foundation, and the Evelyn and Walter Haas, Jr. Fund for their general funding support.

About the Authors

M.V. Lee Badgett is the Research Director at The Williams Institute, UCLA School of Law, and an associate professor of economics at the University of Massachusetts Amherst, where she is also on the faculty of the Center for Public Policy and Administration. She studies family policy and employment discrimination related to sexual orientation.

Holning S. Lau is the Harvey S. Shipley Miller Law Teaching Fellow at The Williams Institute, UCLA School of Law. He researches and writes on antidiscrimination law, international human rights, and children's rights.

Brad Sears is the Executive Director of The Williams Institute, UCLA School of Law. Prior to joining the UCLA faculty, Professor Sears, a graduate of Yale College and Harvard Law School, was a lawyer representing people with HIV disease in Los Angeles. In that capacity, he invented the "legal check-up Institute", a unique lawyering effort to assess the legal needs of people with HIV. Professor Sears regularly publishes scholarly articles on issues of gay law and HIV disease.

Deborah Ho is a Policy Fellow at The Williams Institute, UCLA School of Law.

About the Institute

The Williams Institute on Sexual Orientation Law and Public Policy is a research center at the UCLA School of Law dedicated to the field of sexual orientation law and public policy. It advances law and public policy through rigorous independent research and scholarship.

For more information, contact:

The Williams Institute

UCLA School of Law

Box 951476

Los Angeles, CA 90095-1476

T (310)267-4382

F (310)825-7270

williamsinstitute@law.ucla.edu

www.law.ucla.edu/williamsinstitute